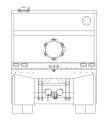

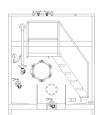


DATA SHEET MODEL: STD-FLAT500

FLAT TOP TANK 21,000 GAL (500 BBL)







GENERAL INFORMATION

• Capacity: 500 BBL (21,000 gal.) Stationary capacity

• Height: 9'-9" (to top of tank roof)

9'-11 1/2" (to top of roof channels)

10'-4 1/2" (Overall)

• Width: 8'-6"

• Length: 46' (overall- nose to tail)

• Weight: 26,994 lbs.

STRUCTURAL DESIGN

• Floor sheet: 1/4" A36 plate

• Side sheets: 1/4" A36 plate

• Roof sheet: 1/4" A36 plate

• Front: 1/4" A36 plate

• Rear: 1/4" A36 plate

• Main floor rails: 12" x 40' structural channel

FEATURES

- Ports: (1) 4" outlet port at front (weld neck flange, butterfly valve, threaded flange, male plug & chain)
 - 6" Auxiliary port at rear (weld neck flange, Buna-N Gasket & Blind Flange)
- Relief Valve: 8" Blaylock pressure/vacuum valve model II10
- Front Drain: 4" outlet port (weld neck flange, butterfly valve, threaded flange, male plug & chain)
- Rear Drain: 4" outlet port (weld neck flange, butterfly valve, threaded flange, male plug, chain & handle lock)
- Port for Liquid Level Gauge System: 1 ½" Coupling w/male plug on roof located near front
- V-Shaped Floor for easy draining
- · Smooth walls for easy cleaning

FEATURES (CONT.)

- Manifold Port: 8" port for manifold w/Slip on flange, Buna-N Gasket & Blind flange at front
- Manways: (4) 20" steel manways w/buna-N gasket, (1) at front,
 (1) at passenger side near rear, (1) at rear & (1) at roof near front.
- Piping: 3" External feed line (4'-8" length) at front w/threaded female cap & chain
- Liquid level gauge: Float ball system
- Roof Access: Stairway at front of tank
- Hook-up: Open front Hook-up
- Suspension: Spring 22.5 k capacity
- Tires: Conventional, 12 Ply
- Wheels: 8.25 x 22.5
- Axle: 71.5 track, 22.500 lbs. capacity

SURFACE DETAILS

- Surface preparation: Interior- SSPC-SP 10 Near White Exterior- SSPC-SP 6 Commercial blast
- Exterior Coating: Primer coat: Carboline[™] Carboguard 893
 Finish coat: Carboline[™] Carbothane 134 HG
- Interior Coating: Carboline Phenoline TM 310
- Undercoating: ZPG 20060b Undercoating
- Safety Paint: Carboline™ Safety Yellow Stairway & handrails

TESTS PERFORMED

- Water test: 3 psi, 1st, 2nd y 3rd test (if necessary)
- Surface profile test: Deepness measure after blasting
- Paint test: Interior: 20 mils Exterior 6 to 8 mils

OPTIONAL FEATURES

- Additional ports
- Additional manways/square hatches
- Weir
- · Additional feed line
- Gel line
- Jet line
- Manifold
- Lifting lugs
 ABS brake system
- · Steam coils
- · Aluminum wheels
- · Custom interior coating
- · Custom exterior coating